

RAPHS A Year in Review 1 July 2017 to 30 June 2018

Rotorua Area Primarv Health Services Ltd

Website: www.raphs.org.nz

Together, we make it better



TABLE OF CONTENTS

The RAPHS Service Model	3
Strategy	
LINC Model of Care	
Contract Summary for 17-18	5
Our Community	6
A Multidisciplinary Team in Action	7
An Integrated Team	
LINC: Coordinated Levels of Care	
RAPHS Partners: Contracted Service Delivery FY 17-18	8
Impact of Service Delivery: Is Anyone Better Off?	9
Data Sharing to Enable Integrated Services	10
Future Development	11
Financial Summary	12

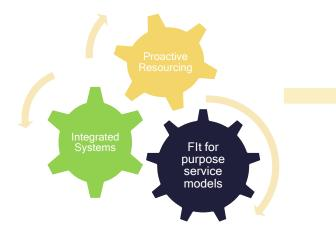
THE RAPHS SERVICE MODEL

To improve the health and equity of outcomes for our community, RAPHS enables, facilitates and supports the connection of an integrated network of service providers to deliver community-based health services in response to the needs of patients and their whanau.

The RAPHS vision statement *Together, we make it better* prioritises the importance of a collaborative partnership approach to improve health service delivery and outcomes. This partnership is community, patient, provider, PHO and funder.

Strategy

Through integration of all PHO systems encompassing service models, resourcing methodologies and information systems; we deliver primary care capacity and capability building, workforce development, quality assurance, accreditation support, and provider business support in an efficient & consistent way to support delivery of fit-for purpose services.



Multidisciplinary Collaborations to improve:

- 1. Equity and Quality
- 2. Patient & Provider Experience
- 3. Efficiency & Accountability

Key PHO Support to Providers:

Service Support:

- Build clinical workforce capacity
- Enable pro-active care coordinatio
- Enable acute care response

Provider Support:

- Service efficiency
- Accreditation and CQI
- Practice Management support

Integration Support:

- Provide systems and infrastructure
- Share information
- Support health navigation
- User suppo

Funding Support:

- Results-based accountability
- Direct to provider contracts
- Funded patient co-payments

LINC Model of Care

Alignment with the Healthcare Home

The healthcare home is an international concept with many PHOs in New Zealand adopting aspects of this philosophy as the basis of supporting ongoing evolution and improvement of service delivery models. At its heart, the healthcare home is patient-centered care delivered by an integrated, comprehensive and accessible team focused on delivery of safe an effective services to meet patient needs, with levels of service targeted to increasing levels of health need.

RAPHS delivers the healthcare home through the LINC Model of Care.

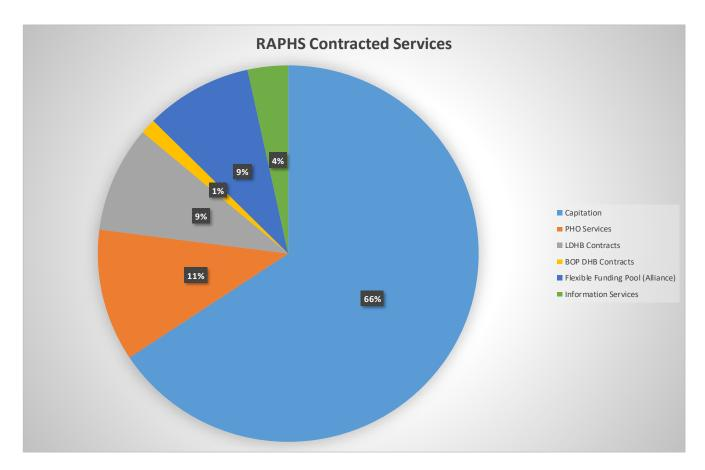
(LINC = Lakes Integrated Network Care)

- LINC puts the patient at the center of care and enables the coordination of care from an enrolling general practice through a wide network of connected service providers
- Smart IT tools and support systems coordinated and delivered by RAPHS connect and integrate this provider network
- Responsive-services are able to identify and target service delivery proactively

MOH Healthcare Home Definition ¹	LINC element
The practice needs to be a nice place to visit There should be a calm reception area where staff can focus completely on patient needs	Accreditation and provider support for Members
Easier access and more choice Patients have online access to book appointments, contact their GP or nurse, and view lab results and other clinical information. This saves them the time and hassle of travel. Patients can also phone or make appointments in the usual way and may be able to speak directly to a GP	Patient Portal Support
Access to care when it's urgently needed If a patient phones a Health Care Home practice, they can get an appointment on the same day if it is clinically necessary. They may be able to speak directly to a GP about their care before making an appointment	Drop in clinics Coordinated after-hours access via LPC
More Services Health Care Home practices are expanding services so that patients can get additional urgent care (such as intravenous antibiotics and management of deep vein blood clots) and in this way avoid having to make unnecessary trips to the emergency department for such care.	Packages of care, with integrated funding support
Better management of ongoing health conditions Healthcare home practices will make it easier for the many patients who have ongoing health conditions to plan and manage their health care, and maintain a high quality of life. Practices will work with patients to set goals for their health and wellbeing, and work with them regularly to achieve these goals. Health Care Home practices make available the time patients need to manage conditions in partnership	LINC Care planning and care coordination Extended Care Support Team
Better service at hospital or after hours Hospital and after-hours staff will be able to see patient's health information, which they can use to provide better and more personalised care 1. Ministry of Health. 2018. Top Tips for Improving Your Acute Demand Management. We	PatientWise

CONTRACT SUMMARY

RAPHS contracts with external funders (public and private) to deliver health services on their behalf. Contracts specify accountabilities, deliverables and volumes. An integrated approach to contracting is essential for efficiency and is inherent to the LINC model of service delivery.

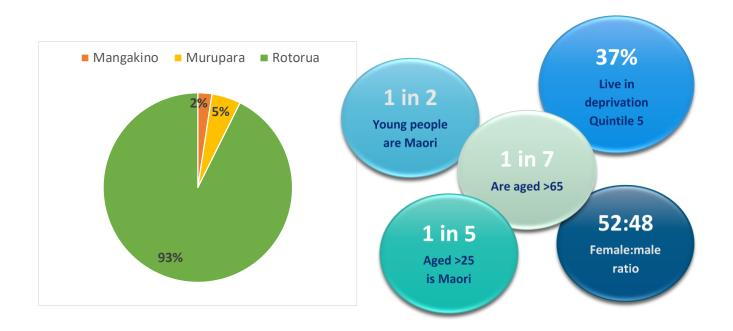


Service Contracts: PHO Services Agreement; Capitation; After Hours (LPC) under 13; LDHB Mkino Rural Services; LDHB Mkino Rural Sustainability; BHDB Murupara Rural; BDHB Murupara A/Hrs; BoP Long Term Conditions; PHO Services (CarePlus); LDHB Diabetes Management Services; BoP Long Term Conditions; PHO Services (Murupara SIA); LDHB Breast and Cervical; LDHB CASH; LDHB Medicines Use Review, LDHB POAC; LDHB Retinal Screening; LDHB Palliative Care; LDHB Diabetes - Insulin Initiations; LDHB FTE to Support Clinical Outcomes; Cervical Packages of Care; Clinical Psychologist Services; CVDRA Support packages of care; Maternal Packages of Care Antenatal; Integrated Nursing Service; Clinical Pharmacy; Green Prescription; Youth Health; Hosted Services and ICT Support. Details of volumes delivered see page 8.



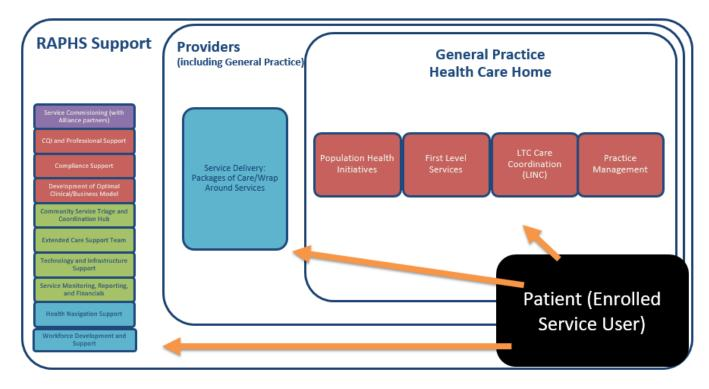
OUR COMMUNITY

RAPHS delivers primary care services to nearly 73,000 people enrolled in a RAPHS member general practice in Rotorua, Mangakino and Murupara. Further services are delivered across the Lakes District to people enrolled in all other practices, including Afterhours services in Rotorua, Retinal Screening services across Rotorua and Taupo.

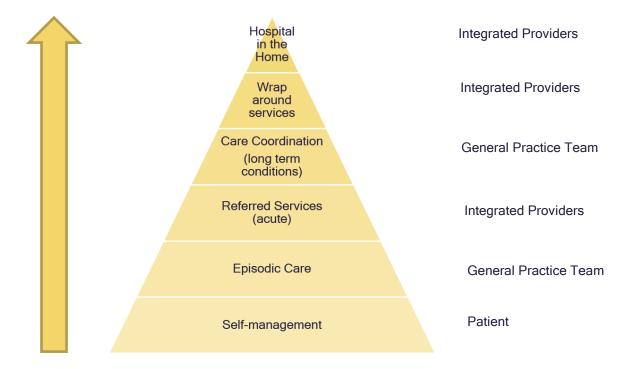


A MULTIDISCIPLINARY TEAM IN ACTION

An Integrated Team



LINC: Coordinated Levels of Care



RAPHS PARTNERS: CONTRACTED SERVICE DELIVERY FY 17-18

Λ	
	General Practice & LPC:
Hospital	 12 IV treatment of dehydration
in the	 282 management of DVT
Home	 2088 Palliative care episodes of care
	 119 treatment of renal colic visits
	 50 Prevention or admission packages of care
	Optometrists:
Wrap	 2,884 Retinal Screens (Rotorua & Taupo)
around	Community Pharmacy:
services	 208 Medicines Use Review
	Psychology:
	 55 patients for packages of care
	General Practice
Care Coordination	
	 5,700 patients enrolled in long term conditions care
(long term	coordination
conditions)	154 Insulin initiation consults
	General Practice
	 1038 contraception and sexual health services
	 183 maternal packages of care
	 49 Opioid Substitution Therapy (methadone)
Referred Services	RAPHS Extended Care Support Team
	 822 Clinical Pharmacy episodes of care
	206 Community Nursing Support patients
	Practice education support
	General Practice & LPC:
]	 245,076 patient consults
	 6,566 cervical screens
Episodic Care and First	 7,127 CVD risk assessments
Level services	227 sore throat
	Youth Health
	 4844 consults (partial funding by RAPHS)
	DESMOND:
Self-management	 40 patients with newly diagnosed diabetes since Dec 17 Sport Bay of Plenty:
Con-management	
	 512 Green Prescription referrals 9 patients Pre-Diabetes course
	o patiento i re-Diabeteo course

IMPACT OF SERVICE DELIVERY: IS ANYONE BETTER OFF?

RAPHS Quality Plan Performance

	lun 17	Can 17	Dec 17	May 10	lum 10	Target	YTD	Tracking vs	
Measures	Jun-17	Sep-17	Dec-17	Mar-18	Jun-18	Achieved	Movement	Jun-17	TARGET
Patients with an annual LTC careplan	83%	83%	87%	87%	88%	I			90%
CVDRA - total eligible patients	90%	91%	91%	91%	92%	v			90%
CVDRA - Maori males 35-44 years	66%	70%	70%	72%	74%	Į			90%
Smoking cessation - Health Target (total population)	90%	89%	91%	89%	91%	v			90%
Smoking cessation - Health Target (Maori)	87%	87%	90%	87%	88%	Į			90%
Smoking cessation- trained staff	100%	100%	100%	100%	100%	~	•	●	90%
Diabetes - % DAR	76%	81%	84%	84%	84%	~			80%
Diabetes % Hba1c <64mmmol/mol	78%	83%	86%	85%	86%	~			80%
Level 700/800 Diabetes Education - 1 Nurse trained	100%	100%	100%	100%	100%	~		●	100%
Cervical smears (total population)	72%	74%	74%	76%	77%	I			80%
Cervical smears (Maori)	66%	68%	70%	70%	71%	I			80%



DATA SHARING

MILESTONES IN ENABLING INTEGRATED SERVICES

2010 Migration of practice PMS application to secure RAPHS Cloud system EnrolWise - Validation of patient enrolment forms, and establishment of Practice enrolment form repository Development and deployment of PrimeWise as RAPHS organisation integration tool, secure Intranet for publication of	
2010 Development and deployment of PrimeWise as RAPHS	Procedure Source Transformation States 13:15 The State Transformation States 13:16 The State States 13:16 The State States 13:16 The State States 13:16 The State States 13:16 The States 13:1
information to member practices	displace1) and resources Hay 2011 WOR Q and S. April 2012
2011 Practice agreement obtained for sharing of demographic information and secure messaging to enrolled GP Version one developed and implemented in LakesDHB - Patient demographic information and secure message to GP available to ED staff.	Index Provide Terms of the Second Sec
LINC Model of Care - Project approval October 2012. Launch Patent Loalup Usage Terms Contact Us July 2013.	
Of the Privacy Commissioner, big tick	12 White St Home 1234567 Springfield Work 7654321 Cheeseville Cell 021000000
2013 RAPHS becomes a PHO October 2013	This Site: ProviderWise
2014 Korowai Aroha and Mangakino Health Services practices join RAPHS network Midland Regional e-referrals implemented LINC Register and Patient Intensity list/calculated score	- 20 Sep 2018
Implemented to Providervvise	animposite fault minimos de la Cony In Torget De Parlemanes de la Cony El Parlemanes de la Cony
2017 Patient Portals - development of practice toolkit including guidelines, identification of Privacy Risks Discharge Summaries BPA completed on receipt and distribution of LakesDHB Hospital Discharge lists Cervical Screening Register developed, including data from national collections GP Unknown - Initiated Scope for project For project	018*
2018 Tiaho Medical Centre joins RAPHS Development and deployment of LakesDHB Frequent flyers List to general practice via ProviderWise	Infrements Frequent Attinuture No Biological Statistics Discharge No Biological Statistics Biological No Biological Statistics Statistics Attinues Attin

FUTURE DEVELOPMENT

The Agreed Team Rotorua Alliance Work Plan for FY 18-19 Includes:

- GP Unknown Project: Maori, youth and quintile 5 patients are disproportionately
 represented in the current 'unknown GP' patient cohort presenting to ED. Connecting
 these patients with primary care services will support better access to care and support in
 the community, enabling access to subsidised services and care programmes supporting
 better patient outcomes.
- Transfer of Stable Mental Health Patient to Primary Care: The aim of this project is to support stable mental health patients back to primary care with the aim of providing community-based care provision for patients with a long-term mental illness, integrated with social support services and specialist care.
- Acute Demand Presentations: This programme of work will align and be monitored closely through the System Level Measures, particularly, 0-4 ASH Rates, Amenable Mortality and Acute Bed Days. This will include a number of activities including the development and implementation of new models of care and clinical pathways to manage response to acute presentations.
- Data Sharing: Agreement has been reached to advance a number of opportunities for data sharing to improve planning and improve clinical care for patients. Facilitating data sharing is a key enabler of service integration and improvement.
- Management of Long-Term Conditions and Risk Stratification: There is a need to define models of care and clinical pathways to support proactive care coordination for people with long term conditions (usual care). This will require a coordinated and collaborative management in primary health care from a multidisciplinary team.
- System Level Measures Framework: The SLMF is a focus for collaborative activity in 2018-19. A new SLMF plan has been developed that will require RAPHS to develop new capability and capacity to support activity to improve:
 - o 0-4 ASH
 - o Amenable mortality
 - Acute Bed days
 - o Patient Experience
 - Youth Health
 - Smoke Free households

AUDITED FINANCIAL SUMMARY

Statement of Comprehensive Revenue Expense		
for the year ended 30 June 2018	2018	2017
	2018	2017
Revenue from Non Exchange Transactions		
PHO Contracts	12,314,078	12,292,540
Total Revenue from Non Exchange Transactions	12,314,078	12,292,540
Revenue from Exchange Transactions		
PHO Contracts	3,950,434	3,749,253
DHB Contracts	1,963,379	1,909,407
Other Income	1,882,373	1,771,85
Total Revenue from Exchange Transactions	7,796,186	7,430,51
Total Revenue	20,110,264	19,723,05
Expenses		
Clinical Services	749,875	797,498
Information Services	1,460,671	1,355,152
Operations/Management	1,310,042	1,230,33
Provider Payments	16,388,483	16,045,532
Audit Fees	7,500	5,750
Depreciation and Amortisation	63,695	59,610
Total Expenses	19,980,266	19,493,884
Surplus (Deficit) before Finance Activities	129,998	229,172
Investment income	29,295	10,483
Operating Surplus (Deficit)	159,293	239,650
Other Gains (losses)		
Gain (Loss) on Sale of Assets	- 14,453	- 2,205
Surplus (Deficit) for the Year	144,840	237,453
Other Comprehensive Revenue & Expenses for the year Before Tax		
Income Tax Expense	46,384	64,993
Other Comprehensive Revenue & Expenses for the year After Tax	98,456	172,453